

CommonwealthBank



Ralph Norris CHIEF EXECUTIVE OFFICER

9 August 2006

Commonwealth Bank of Australia ACN 123 123 124 MEDIA PRESENTATION OF FULL YEAR RESULTS For 30 June 2006

Disclaimer

The material that follows is a presentation of general background information about the Bank's activities current at the date of the presentation, 9 August 2006. It is information given in summary form and does not purport to be complete. It is not intended to be relied upon as advice to investors or potential investors and does not take into account the investment objectives, financial situation or needs of any particular investor. These should be considered, with or without professional advice when deciding if an investment is appropriate.





- Highlights
- CEO Priorities & Measures
- Outlook
- Questions



Highlights

- Very good result Cash NPAT of \$4,053 million
- Good volume growth across the business
- Focus on profitable growth
- Successful delivery of WnB and good progress on new strategic initiatives

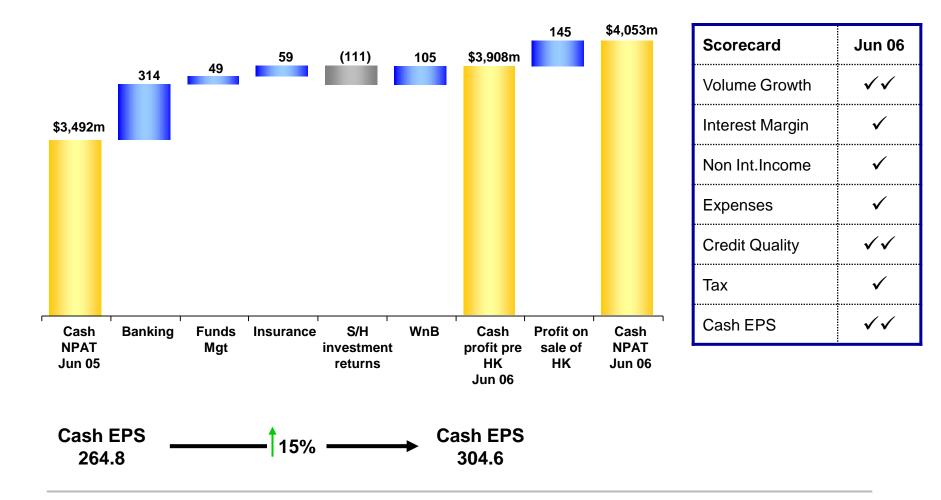


Highlights

6 months 12 months Jun 06 vs Jun 06 vs **Jun 06 Dec 05 Jun 05** Cash NPAT (excl HK) 12% 3,908 4% Cash EPS (excl HK) 4% 15% 304.6 Dividend 224 14% 70 bpts 180 bpts Return on Equity – Cash (excl HK) 20.6% 5 bpts 5 bpts Gross impaired assets / RWA 0.15%

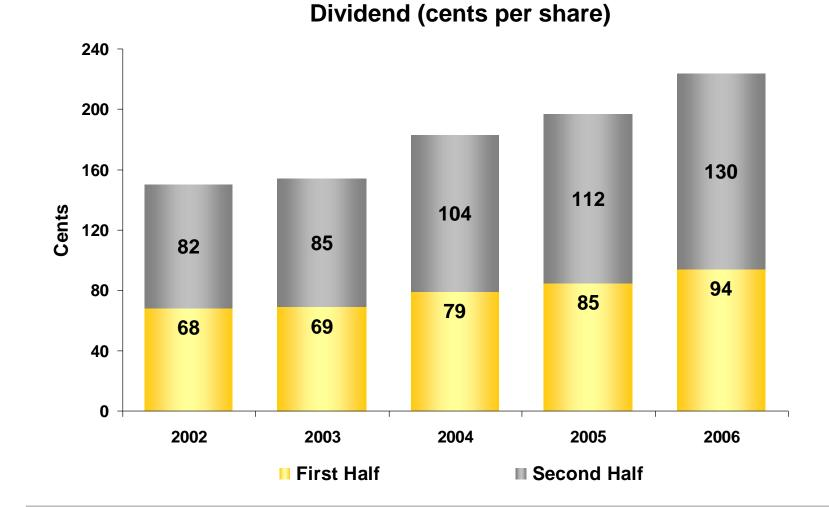


Good full year result





Highlights - dividend





Highlights - market position

		Jun 06	Dec 05
Home Loans	\checkmark	18.8%	18.8%
Personal Lending	\checkmark	16.1%	16.0%
Credit Cards	×	20.5%	21.4%
Retail Deposits	×	22.2%	22.9%
NZ Lending	×	23.1%	23.2%
NZ Deposits	\checkmark	20.3%	19.9%
Business Lending	×	13.1%	13.5%
Transaction Services (corporate)	\checkmark	22.4%	22.1%
Transaction Services (commercial)	×	23.9%	25.1%
Equities Trading (CommSec)	\checkmark	4.3%	4.3%
Funds Mgt. – Aust. Retail	\checkmark	15.7%	14.6%
Aust.Life Insurance (total risk)	\checkmark	13.5%	13.5%



Which New Bank - A Success

- Technology transformation
 - Delivered ahead of schedule
 - Within budget
- Financial and Productivity

	Target	Outcome
Financial Benefit	\$900m	\$1,044m
EPS Growth – CAGR	10%*	14%
Banking	48%	47.1%
Funds Management	0.74%	0.74%
Insurance	42%	36.7%

- Customer Satisfaction
 - Targets not yet achieved

<u>But</u>

- Customer complaints down 22% since Dec '05
- June '06 complaints down 40% on June '05

* Number revised to 12% during program All numbers on an AGAAP equivalent basis



CEO Priorities & Measures

- Customer Service
- Business Banking
- Technology & Operational Excellence
- Trust & Team Spirit

- Superior operating and financial results
- Australia's finest financial services organisation



Customer Service

- Roll out of Sales and Service programme (SUCCESS) well underway
- Increased resourcing in customer facing roles
- Launch of new competitive products and Saturday trading
- Some leading indicators showing positive trends
- Internal measurements will track and measure customer advocacy scores
- Management KPIs linked to customer satisfaction scores



Business Banking

- Management and structural changes better align business with customer needs
- Business bankers back into the branches
- CommSee for Business roll out now complete
- Commbiz being rolled out to key customers over next 3 months
- Range of metrics being measured including customer satisfaction (advocacy scores), market share and profitability



Technology & Operational Excellence

- Appointment of new IT Head to lead Group wide Technology
- Successful renegotiation of EPS component of EDS contract
- Re direct spend from operational to value creation initiatives
- New corporate services function to drive bank-wide cost management culture
- Objective is to move underlying IT/CBA Opex ratio to world class benchmark levels over next 3 years




Trust & Team Spirit

- Recent management changes strengthen the leadership team while building greater collaboration across the Group
- Focus on developing people through investment in talent and training
- Introduction of a number of initiatives for our people
- Continuing measurement of progress using internal engagement surveys
- Greater focus on the Bank's support for the wider community



- Good result with earnings momentum going into new fiscal year
- Continuing real progress made with strategic initiatives
- Mainly positive outlook for the domestic economy
- Competitive environment for financial services
- Confident in our ability to deliver solid profitable growth





CormonwealthBank



Ralph Norris CHIEF EXECUTIVE OFFICER

9 August 2006

Commonwealth Bank of Australia ACN 123 123 124 MEDIA PRESENTATION OF FULL YEAR RESULTS For 30 June 2006