March Quarter 2014

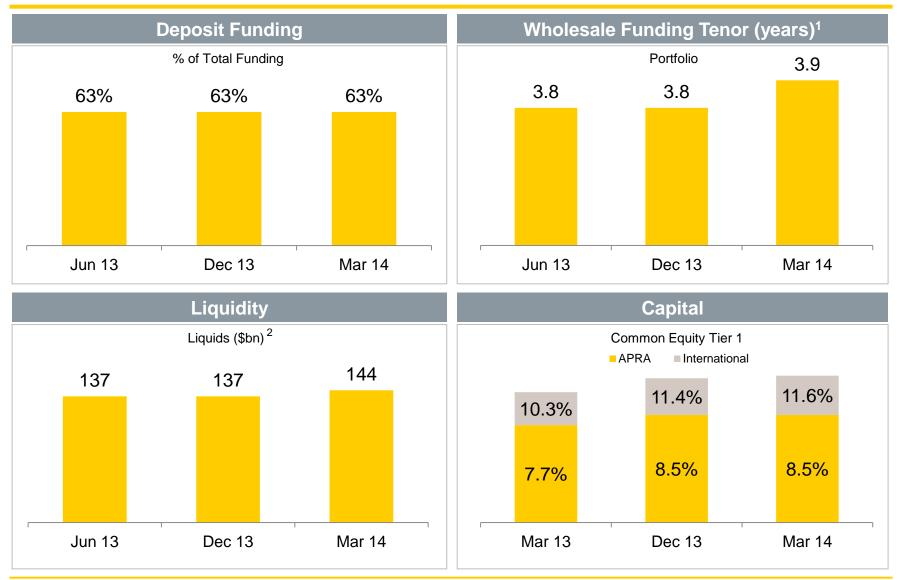
CormonwealthBank

COMMONWEALTH BANK OF AUSTRALIA | ACN 123 123 124 | 14 MAY 2014

Disclaimer

The material that follows is a presentation of general background information about the Group's activities current at the date of the presentation, 14 May 2014. It is information given in summary form and does not purport to be complete. It is not intended to be relied upon as advice to investors or potential investors and does not take into account the investment objectives, financial situation or needs of any particular investor. These should be considered, with or without professional advice when deciding if an investment is appropriate.

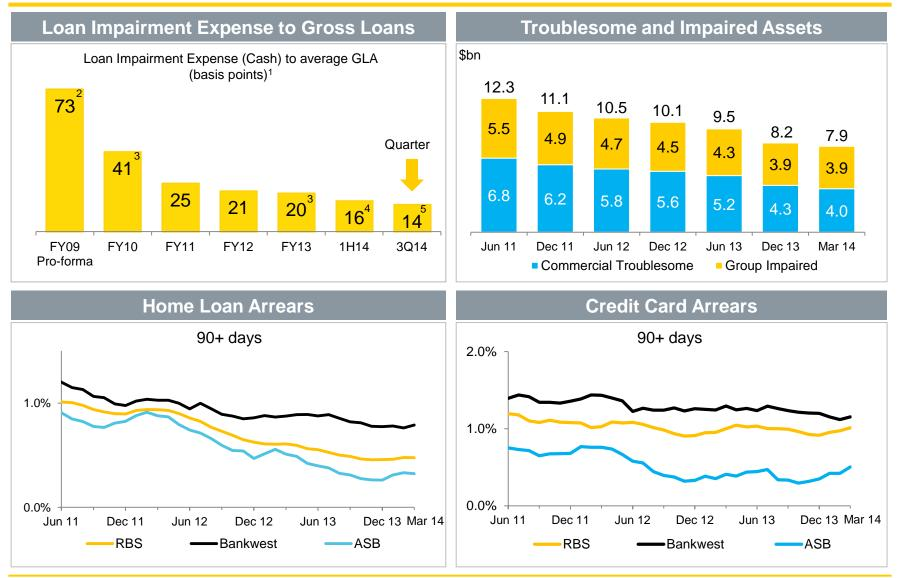
Strength



1 Weighted Average Maturity of long term wholesale debt. Includes all deals with first call or contractual maturity of 12 months or greater.

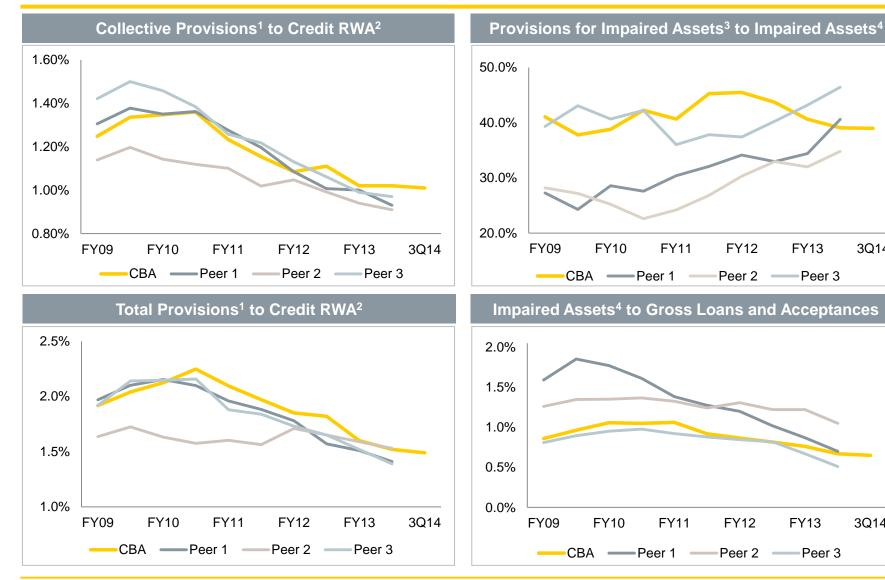
2 Liquids reported post applicable haircuts.

Credit Quality



- 1 Basis points as a percentage of average Gross Loans and Acceptances (GLA).
- 2 FY09 includes Bankwest on a pro-forma basis.
- 3 Statutory Loan Impairment Expense (LIE) for FY10: 48 bpts and FY13: 21 bpts.
- 4 Six months annualised.
- 5 Three months annualised.

Coverage Ratios - Provisions



3Q14

3Q14

ConmonwealthBa

5

Charts based on financial year data (CBA: 31 December and 30 June, Peers: 31 March and 30 September).

Provisions do not include General Reserve for Credit Losses, equity reserves or other similar adjustments. 1

- All ratios subsequent to 1 January 2013 are based on Basel III credit RWA, all ratios prior to this date are based on Basel II/Basel 2.5 credit RWA. 2
- 3 CBA ratios prior to June 2010 and Peers 1 & 2 ratios based on Individually Assessed Provisions to Impaired Assets.
- 4 CBA data from June 2010 has been updated for changes in the definition of impaired assets to include unsecured retail exposures which are 90 days past due.